

# **ACADEMIC OFFICE** NATIONAL INSTITUTE OF TECHNOLOGY TIRUCHIRAPPALLI - 620 015, TAMIL NADU, INDIA

Ref: AO/UG Section/Feedback/Jan 2024

#### **CIRCULAR**

Sub: UG Course feedback – Jan 2024 session - Regarding

The MIS portal will be accessible to B.Tech., and B.Arch., students, including first-year students, for providing feedback for the January 2024 session from April 29, 2024, to May 4, 2024.

Batch	Year	Date
2023-2024	1st year	29-04-2024 to 30-04-2024
2022-2023	2 <sup>nd</sup> year	30-04-2024 to 01-05-2024
2021-2022	3 <sup>rd</sup> year	01-05-2024 to 02-05-2024
2020-2021	4 <sup>th</sup> year	02-05-2024 to 03-05-2024
2019-2020	5 <sup>th</sup> year	03-05-2024 to 04-05-2024

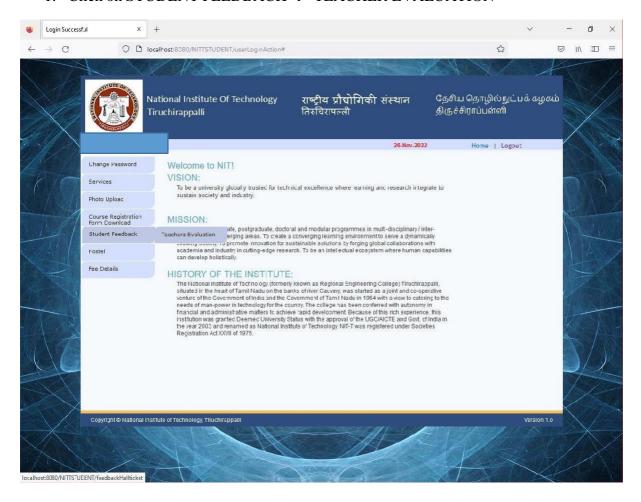
Students find the feedback link the MIS platform can on http://misreg.nitt.edu/NITTSTUDENT/. It is mandatory for students to provide feedback for all their registered courses within the specified dates. Upon completion of feedback, students can download their hall tickets, which are essential for appearing in the end assessment. Detailed instructions for completing the feedback and downloading the hall ticket are provided in the attached pages

R. Parthasarathy.

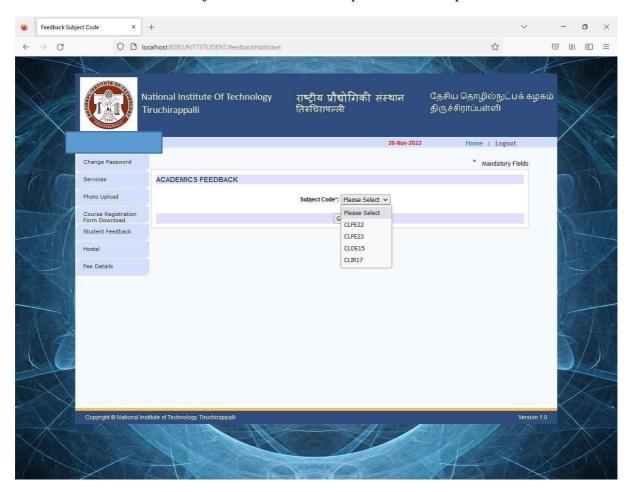
Date: 23-04-2024

Associate Dean Academic UG - I

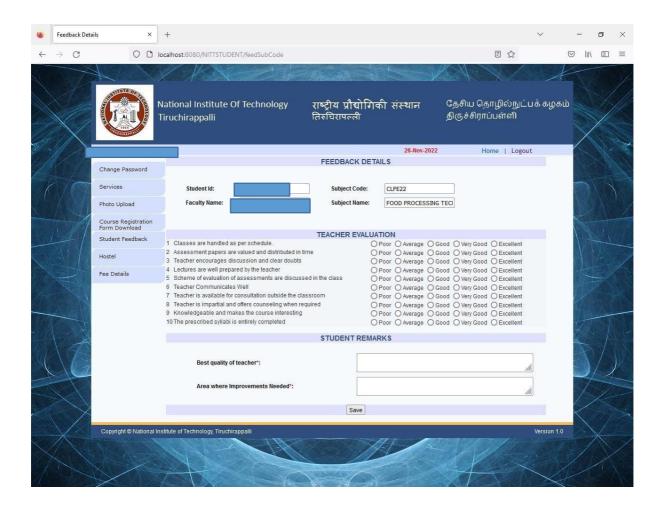
#### 1. Click on STUDENT FEEDBACK → TEACHER EVALUATION



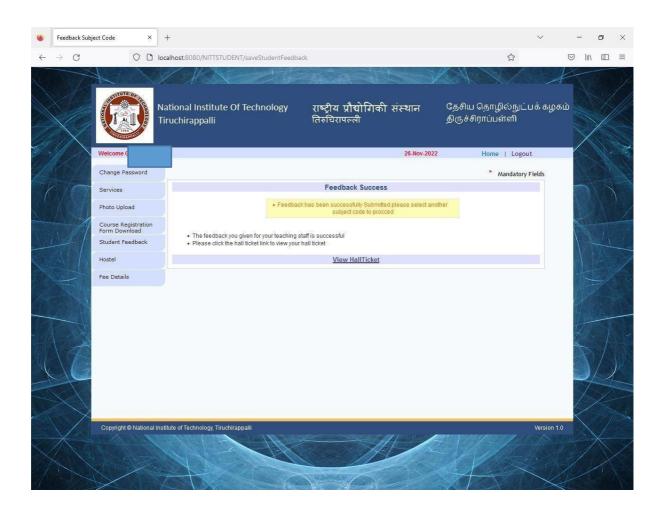
2. Choose one of the subject codes from the drop-down list and press GO



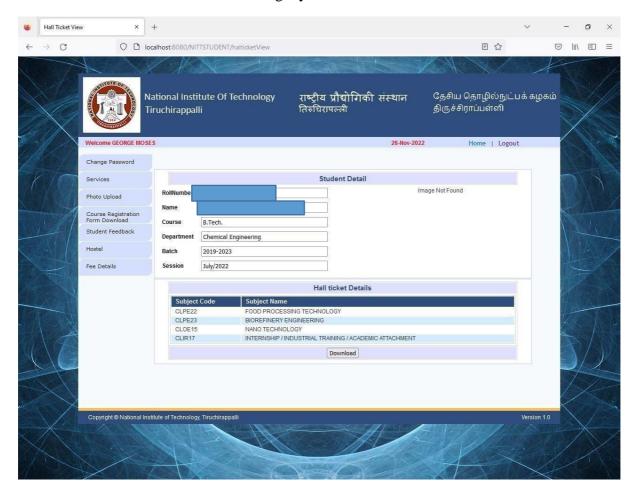
## 3. Complete the questionnaire and press SAVE button

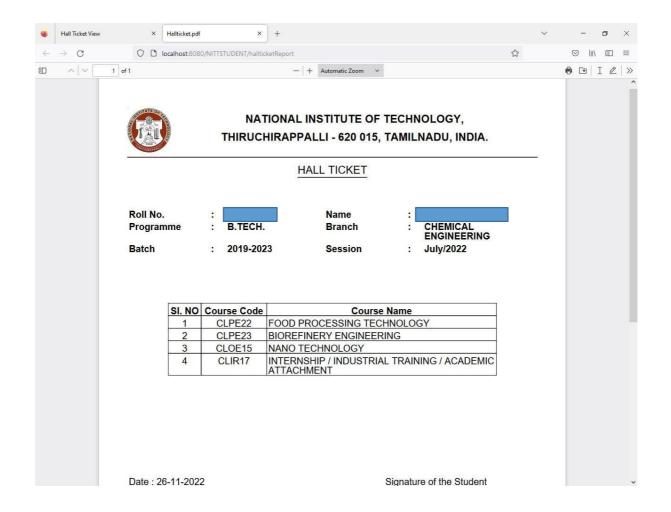


- 4. Repeat Steps from 2 to 3 until dropdown list becomes empty.
- 5. Click on 'View Hall Ticket' hyper link



### 6. Click o DOWNLOAD button to get your Hall Ticket





7. If your photo is NOT appearing in HALL TICKET, upload it by clicking on PHOTO UPLOAD menu item on left side of your screen and then download the hall ticket again.

